# Detection of antimicrobial resistant Enterobacterales in dairy production areas of differing zinc concentration

E. Anedda<sup>1,2</sup>, G.Madigan<sup>3</sup>, M.Croffie<sup>4</sup>, D. Morris<sup>2</sup>, C.M. Burgess<sup>1</sup>

<sup>1</sup> Food Safety Department, Teagasc Food Research Centre Ashtown, Dublin, Ireland; <sup>2</sup> Antimicrobial Resistance and Microbial Ecology Group, School of Medicine, University of Galway, Ireland; <sup>3</sup> Bacteriology/Parasitology Division, Department of Agriculture, Food and the Marine, Backweston Complex, Celbridge, Ireland; <sup>4</sup> Teagasc Environment Research Centre, Johnstown Castle, Wexford, Ireland.

# INTRODUCTION

Antimicrobial resistance (AMR) is a critical public health concern. However, limited information is available on the dissemination of AMR in the primary food production environment, where the presence of heavy metals may potentially influence AMR gene transmission. In Ireland, where agriculture is of key importance, soils are very well mapped in relation to the levels of heavy metals they contain. This includes zinc, which naturally occurs in low and high concentrations across the country.



An Roinn Talmhaíochta, Bia agus Mara Department of Agricultur Food and the Marine

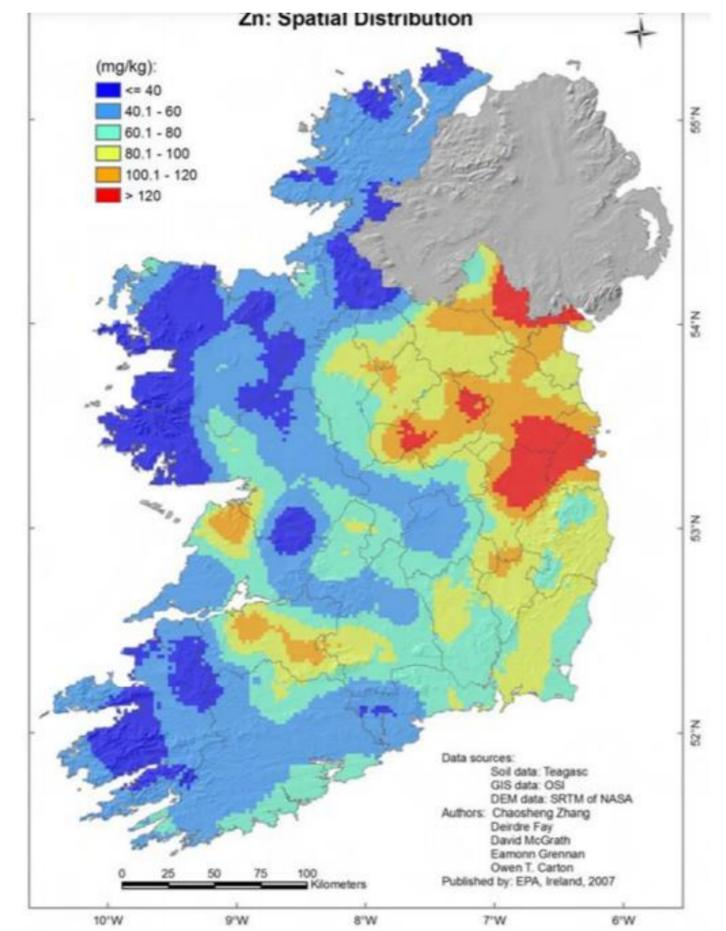
OLLSCOIL NA GAILLIMHE UNIVERSITY OF GALWAY

The objective of this study was to evaluate the presence of antimicrobial resistant Enterobacterales in dairy pasture soil and bovine

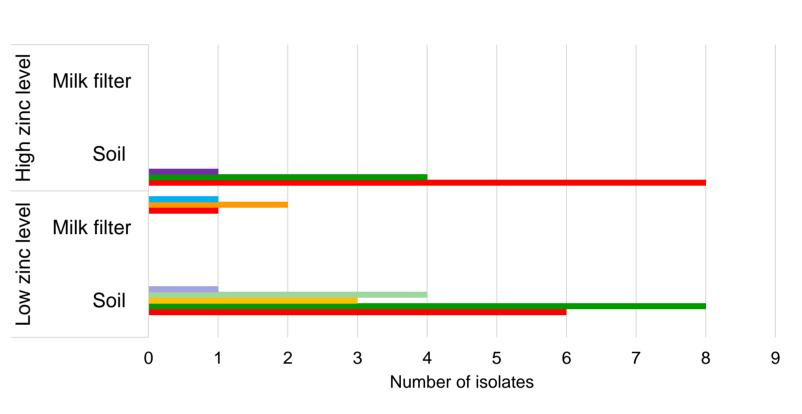
milk filters on farms in high and low zinc areas across Ireland.

#### METHODOLOGY

- A total of 50 soil samples
  - and 12 bovine milk filters were collected from two
  - distinctareasacrossIreland,withvaryingzincconcentrations (Figure 1).
- Enterobacterales were enumerated and the presence of ESBL producing



In total 39 antimicrobial
resistant Enterobacterales
isolates were identified
(Figure 2).



Citrobacter gillenii
Escherichia coli
Hafnia alvei
Citrobacter freundii
Citrobacter murliniae
Serratia fonticola
Proteus hauseri

Figure 2. Number of antimicrobial resistant Enterobacterales isolated from soil and milk filters samples, from low and high zinc containing areas.

• Multidrug resistant Enterobacterales were isolated from a number of farms in areas of high zinc concentration (Figure 3).

RESULTS

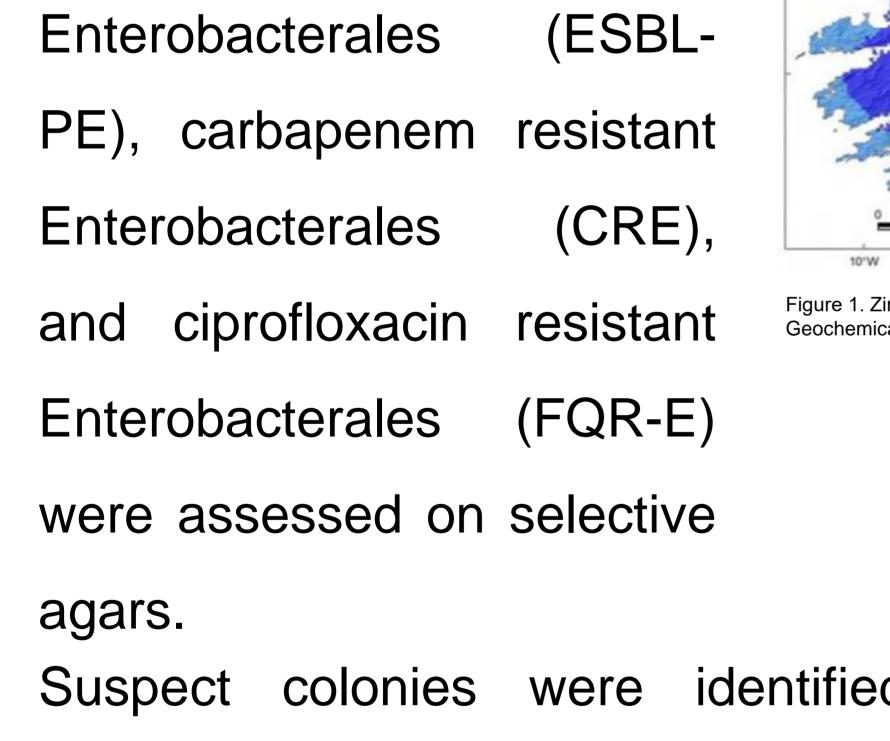
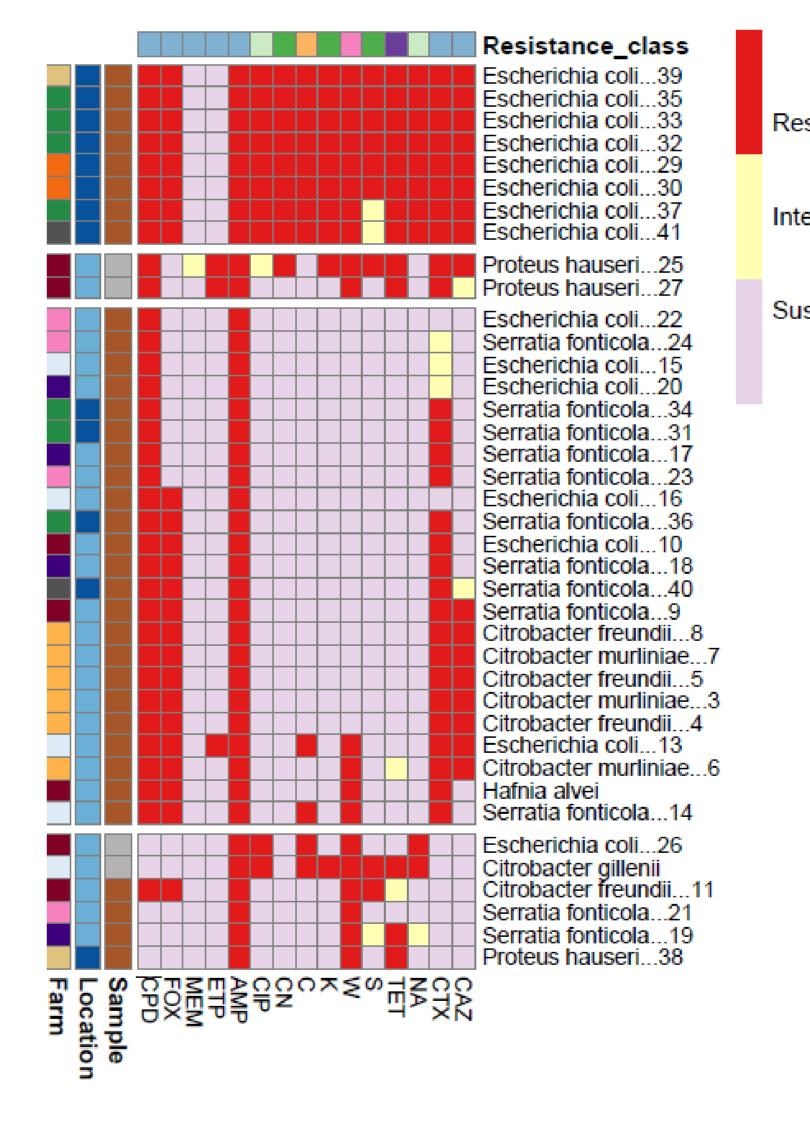


Figure 1. Zinc spatial distribution in the Republic of Ireland from "Soil Geochemical Atlas of Ireland".

- Suspect colonies were identified by MALDI-TOF, and antimicrobial susceptibility testing (AST) was performed on confirmed resistant Enterobacterales.
- Chemical analysis via Energy-dispersive X-ray fluorescence spectrometry (EDXRF) was conducted on soil samples to determine the zinc concentration.



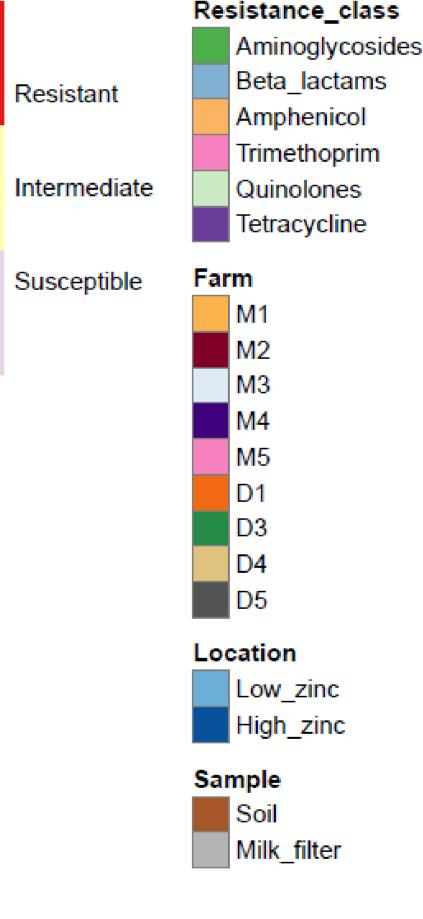


Figure 3. Heatmap showing the phenotypic antimicrobial resistance profiles of Enterobacterales from spinach and milk filters collected from different farms.

### CONCLUSIONS

This study demonstrated that the dairy production environment can harbour Enterobacterales with

diverse antimicrobial resistant profiles, which can confer resistance to a broad range of antimicrobial classes. However, further analysis are needed to determine the genotypic

antimicrobial resistance profiles of these isolates, and to examine the role of zinc influencing the

resistome in the dairy production environment.

## ACKNOWLEDGEMENT

This project has received funding from the European Union's Horizon 2020 Research and Innovation Programme under Grant Agreement No 773830 and the Teagasc Walsh Scholarship Programme (Ref 2019204).